VALUE SERIES®

Rim Exit Device

The V40 Series **rim exit device** is secure and durable **panic and fire exit hardware** at an economical price. It is designed for use on all types of single and double doors with mullions. The patented mounting plate and strike locator system ensures the easiest and most accurate installation of panic hardware available.





Standard V40 Rim Device accommodates wide stile doors, 3" or greater stile, and flush doors. For Narrow Stile doors, 2" to 2 1/2" stiles, specify V40 NS model which provides a 2" longer device and a lower profile strike.

Benefits -

- Priced to be the best value for durable and attractive loss prevention panic hardware
- · Fast and easy installation
- Minimal door prep saves time and money
- · Fits almost any door in any décor
- Outside trims are easily changed or rekeyed without removing device from door

Features -

- Patented mounting plate and strike locator
- Covers a 161 door prep
- Stainless steel, 3/4" deadlocking Pullman-type latch bolt
- Non-handed
- Field sizeable

- 1/8 turn hex key dogging
- · Heavy-duty angled end cap
- Heavy-duty ribbed aluminum rail extrusion
- High impact ABS and anodized surfaces
- Withstands over 1400 pounds of static pull force for greater security
- Modular design accepts a variety of outside trims and functions
- Standard and narrow stile pull trims available

Mechanical Options -

- CD Cylinder Dogging
- HD Hex Dogging (Std.)
- LD Less Dogging
- 36 Fits 36" Door Width (Std.)
- 48 Fits 48" Door Width
- F 3 Hour Fire Rated
- H Hurricane Rated
- NS Narrow stile door option
- 99 Surface Strike (Std.)
- 98 Semi Mortise Strike
- Available with 628 Base Rail Extrusion (Std.)
- Available with 711 Base Rail Extrusion

Electrical Options -

- Exit Alarm with 9 volt Battery (EB)
- Weatherized Exit Alarm (EBxW)
- Electric Dogging (ED)
- Delayed Egress (EE)
- Exit Alarm Hardwired 24VAC (EH)
- Exit Alarm with Remote Signal (EHxR)
- Electric Integration (EI)
- Delayed Egress with Magnetic Lock (EM)
- Electric Latch Retraction (ER)
- Electric Switching (ES)
- Request to Exit (EX)
- Weatherized Request to Exit (EXxW)



Accessories -

- SN1 Sex Nut Fasteners
- · GB2 Glass Bead Kit
- NSK- Narrow Kit for 2" narrow stile glass door applications that must be added in the field
- Outside Trim (see Value Series Trim Options)
- Optional Sex Nuts or Security Torx Screws available

Machine and Self-Drilling Screws

Technical Information -

- Door Types Wood, Hollow Metal, Fiberglass or Aluminum
- Door Thickness Fits standard 1-3/4" - 2-1/4"
- Door Stile Fits 2-1/2" stile doors with 99 surface strike (Std.)
- Door Stile Fits 2" narrow stile doors - specify NS

Listings and Approvals -



(Std.)

UL Listed Panic Hardware



UL Listed Fire Exit Hardware for 3 hours, maximum 4'x10' single doors and pairs of 4'x8' with F90KR keyed removable Mullion



Meets ADA requirements



UBC 97, Standard 7-2 and UL10C for positive pressure



ANSI/BHMA certified A156.3



Meets NFPA 80 & 101 for Life Safety

MIAMI-DADE

Miami-Dade County, Florida NOA 10-0303.02 EXP. 04/07/15

State of Florida Approval FL9052

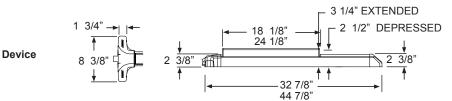


California State Fire Marshall - 4140-0127:105 and 3725-0127:108

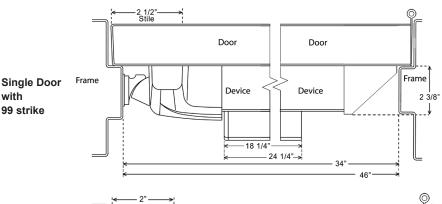
Detex Limited Warranty -

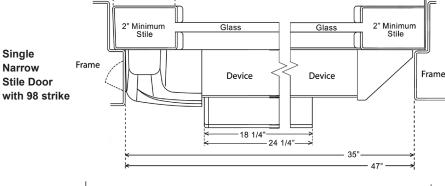
10 Year Mechanical/3 Year Electrical Limited Manufacturer's Warranty

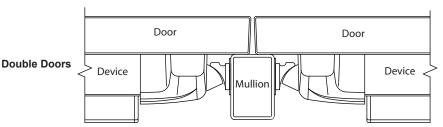
Dimensions -



18 1/8" & 32 7/8" device dimensions for 36" door 24 1/8" & 44 7/8" device dimensions for 48" door Add 2" for NS









Detex Corporation 302 Detex Drive New Braunfels, Texas 78130-3045 USA

PH. (830) 629-2900 (800) 729-3839

FAX (830) 620-6711 (800) 653-3839

http://www.detex.com

USA Sales:

marketing@detex.com International Sales: export@detex.com